

Special RIN requests in ePIC

ePIC webinar for Industry users

26 August 2014

István Mák Dossier Submission & PIC Unit (C1) European Chemicals Agency





Contents

- Create a special RIN request for a chemical/mixture/article
- Bulk special RIN requests
- Special RINs for emergency situations

Create a special RIN request for a chemical/mixture/article





Create a special RIN request

- Special RIN request creation is initiated from the left-hand side menu
 - Select the relevant submission type



 Even though submission is "separated", the process is the same for all three types



Create a special RIN request


- Similarly to export notifications, this form is also organised in tabs, although it is a lot more simple
- Information requirements are the same for chemical/mixtures/articles
- Mixtures and articles must be "created" first and picked from the list of existing mixtures/articles

27 August 2014 echa.europa.eu 5



Export Information tab (1/3)

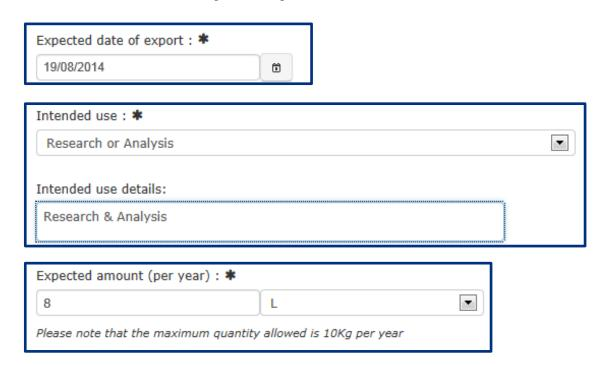
- Importing country must be selected from a drop-down list
- Identity of the chemical must be provided
 - Selection from drop-down list
 - Manual entry of CAS# => strongly recommended for "group entries"





Export Information tab (2/3)

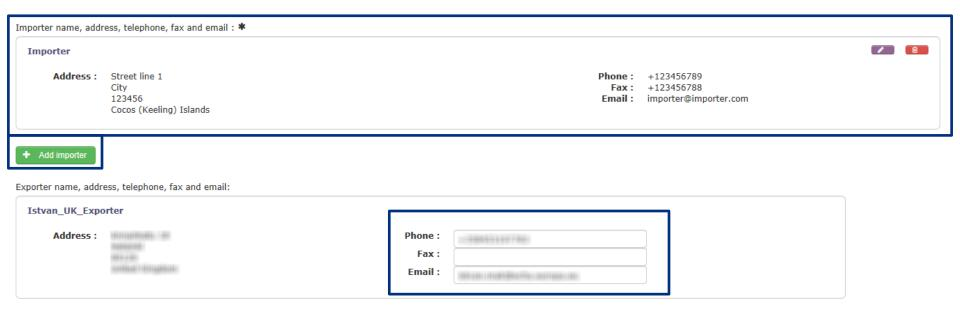
- Expected date of export
- Intended use
- Expected amount per year





Export Information tab (3/3)

- Importer details
- Exporter details





Attachments tab

- Only "Supporting documents" are allowed
- Once all documents are selected, enter Captcha
- Click on upload



Submitting special RIN request

- To submit a special RIN request to your DNA, click on Submit => pre-validation
- User will be presented with a confirmation page
 - All entered information will be displayed again for a final verification
 - Exporter has the possibility to send a message to the DNA with the request
 - If everything is correct, by clicking on "Submit to DNA", the special RIN request is sent to your DNA for checking

Submitting a bulk special RIN request





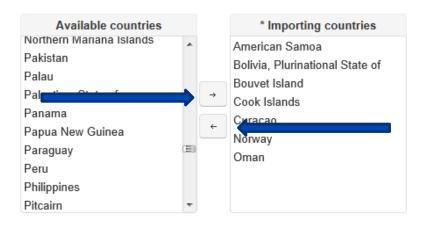
Submitting a bulk special RIN request

- For bulk submissions, most information is stored within the attachments => same format as previously used within EDEXIM
- Bulk submissions can be prepared for:
 - Same chemical to multiple importing countries
 - Different chemicals to the same country
 - Combination of the above
- Bulk submissions can only contain either Annex
 I or Annex V chemicals => not allowed to
 include both within one submission



Export Information tab

- Select all the countries from the list of "Available countries" (multiple selection by holding the "Ctrl" button)
- Add them to the list of "Importing countries", by clicking on the right arrow between the two lists
- If a country is accidentally added, it can be removed by selecting and clicking on the left arrow





Attachments tab

- Exporter must upload at least two attachments
 - Bulk special RIN request: all information regarding the bulk submission must be included in this document (as is currently done in EDEXIM)
 - Information to customs: only non-confidential part of the above document should be included
- Once all documents are selected, enter Captcha
- Click on upload



Submitting a bulk special RIN request

- To submit a bulk special RIN request to your DNA, click on Submit
- User will be presented with a confirmation page
 - All entered information will be displayed again for a final verification
 - Exporter has the possibility to send a message to the DNA with the request
 - If everything is correct, by clicking on "Submit to DNA", the special RIN request is sent to the relevant DNA for evaluation
- A separate RIN will be generated for every importing country
- DNA can accept/reject each individual submission

Requesting a special RIN for an emergency situation





Requesting a special RIN for an emergency situation (1/2)

- The procedure for special RINs for an emergency situation is implemented by means of the "standard" export notification submission
- Process is same as for export notifications with three notable differences
 - In section 3, the checkbox "Emergency situation" must be selected and a justification in the free-text field must be entered

Emergency Situation (in accordance with Article 8(5))

In order to obtain the special RIN, please provide your justification below: *

The reason for the emergency waiver request is....



Requesting a special RIN for an emergency situation (2/2)

- The standard "constraints" linked to an export notification have been removed:
 - No 35-day submission rule
 - No explicit consent required (even for Part 2 and 3 chemicals)
- Additional documentation must be provided in the Attachments tab

Conclusions





Conclusions

- Same requirements for chemicals/mixtures/articles
- Layout is similar to export notification creation
- One RIN per importing country in the case of a bulk submission
- Special RINs for emergency situations are implemented through "standard" export notification submission



Thank you

istvan.mak@echa.europa.eu

Subscribe to our news at echa.europa.eu/subscribe

Follow us on Twitter @EU_ECHA

Follow us on Facebook Facebook.com/EUECHA

